

UNIVERSITY OF CAMBRIDGE INTERNATIONAL EXAMINATIONS International General Certificate of Secondary Education

CANDIDATE NAME		
CENTRE NUMBER	CANDI NUMBI	

BIOLOGY

0610/02

Paper 2 Core

May/June 2007

1 hour 15 minutes

Candidates answer on the Question Paper.

No Additional Materials are required.

READ THESE INSTRUCTIONS FIRST

Write your Centre number, candidate number and name on all the work you hand in.

Write in dark blue or black pen.

You may use a pencil for any diagrams or graphs.

Do not use staples, paper clips, highlighters, glue or correction fluid.

DO **NOT** WRITE IN ANY BARCODES.

Answer all questions.

At the end of the examination, fasten all your work securely together.

The number of marks is given in brackets [] at the end of each question or part question.

For Exam	iner's Use
1	
2	
3	
4	
5	
6	
7	
8	
9	
10	
Total	
	1 2 3 4 5 6 7 8 9

This document consists of 19 printed pages and 5 blank pages.



1 (a) Figs. 1.1 - 1.4 show organisms or parts of organisms (not drawn to scale).

For Examiner's Use

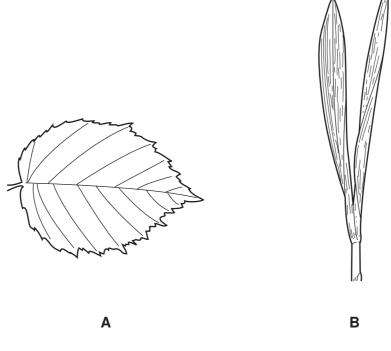
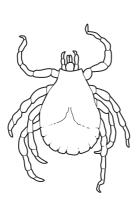


Fig. 1.1

1)	your choice.	ior
		[1]
	50 mm	
	C D	

Fig. 1.2

(ii) State which of the drawings shows an annelid. State **one** reason for your choice.



Ε

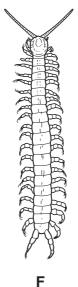
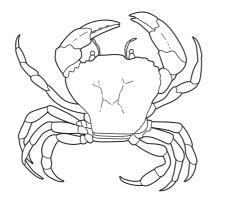
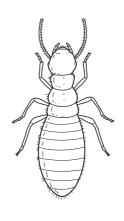


Fig. 1.3

(iii)	State which of the drawings shows an arachnid. State one reason for your choic	e.
		[1]





G

Н

Fig. 1.4

(1V)	choice.	OI I	uie	urawings	SHOWS	а	crustacean.	State	One	Teason	Ю	youi
												 11
												г.

(b)	The length of the drawing of worm C , in Fig. 1.2, is shown. The actual length of the worm is 5 mm. Calculate the magnification of this drawing. Show your working.	he	For Examiner's Use
	magnification	[2]	
	[Total:	6]	

0610/02/M/J/07 **[Turn over**

2 Fig. 2.1 shows a flower of a dicotyledon.

For Examiner's Use

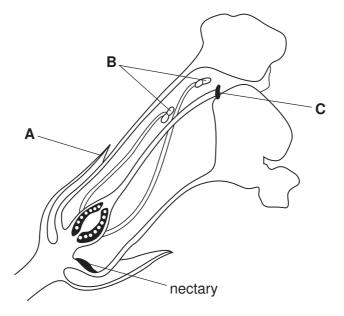


Fig. 2.1

(a)	Name parts A and B , shown on Fig. 2.1.	
	A	
	В	[2]
(b)	State the function of part C .	
		[1]
(c)	The flower shown in Fig. 2.1 is insect pollinated. Describe how two features, visible Fig. 2.1, would be different in a wind pollinated flower.	in
	1	
	2	
		101

(d) Complete Table 2.1 by placing a tick (✓) in the boxes to show which processes happen during the reproduction of flowering plants and which happen during the reproduction of humans.

For Examiner's Use

Table 2.1

process	flowering plants	humans
fertilisation		
germination		
implantation		
pollination		
sexual intercourse		

[2]

(e) (i)	While visiting a new region of forest a student found an unknown plant.
	Hanging from it were some structures with bright red outer coverings.
	These contained some soft fleshy tissue. In this tissue were many seeds with hard outer coats.
	Suggest, with reasons, how these seeds might be dispersed.
	method of dispersal
	reasons
	[3
(ii)	Suggest which conditions in the forest would allow these seeds to germinate and grow into young plants.

[Total: 13]

3 (a) Fig. 3.1 shows the variation in the height of human adults in an African population.

For Examiner's Use

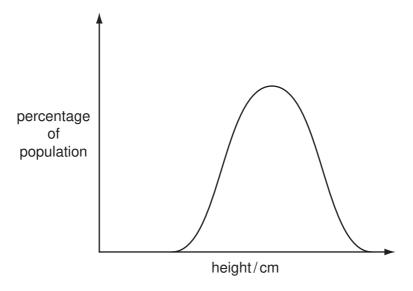


Fig. 3.1

State the type of variation shown by this data.

[1]

(b) In Britain 42% of the population have blood group A. The frequency of the other blood groups is: B (9%), AB (3%) and O (46%).

Examiner's Use

(i) Plot the data, as a bar chart, on Fig. 3.2.



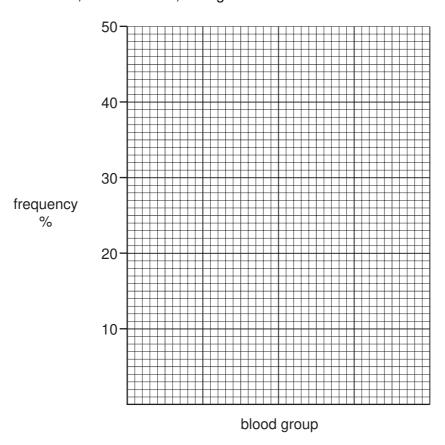


Fig. 3.2

(ii) Complete the following sentence.

Height is controlled by environment and by genes but human blood groups	
are controlled only by	[1]

- (c) Sometimes human characteristics are altered by mutations.
 - (i) Define the term *mutation*.

(ii) Suggest two factors that could increase the rate at which mutations occur.

1	
2	[2

[Total: 7]

4 The table shows the area of tropical forests in some parts of the world and the rate of their destruction during the period 1990 – 2000.

For Examiner's Use

region of the world	area of forest in 2000 / km²	area destroyed each year 1990 – 2000 / km²	annual percentage rate of destruction
А	697 000	13 000	1.8
В	1 389 000	18 000	1.3
С	2 154 000	15 000	0.7
D	117 000	2 000	1.7
Е	434 000	12 000	2.8
F	8 399 000	84 000	1.0

(a)	(1)	State which region had the greatest area of forest destroyed each year.	
			[1]
	(ii)	State which region had the highest annual percentage rate of destruction.	
			[1]
	(iii)	Use the data to suggest what the area of tropical forest in Region F will be in 210)0.
			[1]
	(iv)	Predict which region will have the smallest area of forest in the year 2010.	
			[1]
(b)		pical forests produce a large mass of dead vegetation each year which composed.	is
	(i)	Name one type of microorganism that decomposes this dead plant matter.	
			[1]
	(ii)	Name two substances that are released during decomposition that benefit t plants in the forest.	the
		1	
		2	[2]

Exam U	three years, this land has to be abandoned and a new area is cleared. Suggest why a new area is needed after about three years of crop growing.	(C)
	[3]	
	[Total: 10]	

5 Fig. 5.1 shows the carbon cycle. The arrows represent the various processes that happen in the cycle.

For Examiner's Use

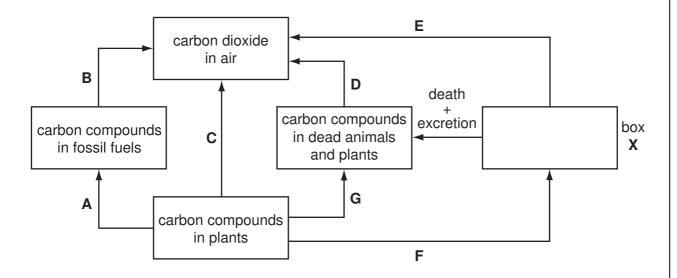


Fig. 5.1

(a) (i)	Complete the diagram by filling in box X .	[1]
(ii)	State the letters of two arrows that represent respiration.	
	and	[2]
(iii)	State the letter of the arrow that can only represent combustion in this cycle.	
		[1]
(iv)	State the letter of the arrow that represents the process in the cycle that tak millions of years to happen.	(es
		[1]
(b) (i)	Photosynthesis is not shown on the diagram. Draw an arrow on Fig. 5.1 represent photosynthesis and label it P .	to [1]
(ii)	Write a word equation for photosynthesis.	
		[2]
	[Total:	: 8]

0610/02/M/J/07 **[Turn over**

6 Fig. 6.1 shows a plant cell from a leaf.

For Examiner's Use

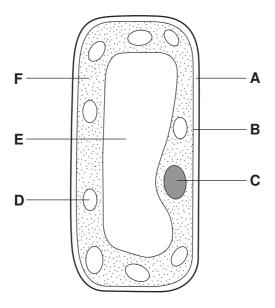


Fig. 6.1

(a)	State the letters for the three parts of this cell that only occur in plant cells.
	letters , and [3]
(b)	State two differences in structure between this leaf cell and a root hair cell.
	Explain the reason for each difference.
	difference
	reason
	difference
	reason
	[4]

(c)	(i)	Describe one difference that exists between a red blood cell and a typical animal cell.	For Examiner's Use
		[1]	
	(ii)	State an advantage of this feature in a red blood cell.	
		[1]	
		[Total: 9]	

7	A student investigated the effect of changing pH on the rate of reaction of a digestive enzyme.							е	
	(a) Define the term en.	zyme.							
	[2]								2]
	Table 7.1 shows the results of this investigation.								
	Table 7.1								
	рН	1	2	3	4	5	6	7	

rate of reaction / arbitrary units	10	15	9	6	3	1	0

(b) Plot the results as a line graph on Fig. 7.1. [3]

rate of reaction / arbitrary units

рΗ

Fig. 7.1

(c)	Suggest where in the human digestive system this enzyme would have been most active.	For Examiner's Use
	[1]	
(d)	The investigation at pH 3 was repeated but the enzyme was boiled before its use. Suggest how and why the results would have been different.	
	[2]	
	[Total: 8]	

(a)	Describe and explain the importance of iron and vitamin D in the diet.	For Examiner's Use
	[3]	
(b)	If you do not have a balanced diet you may suffer from malnutrition.	
	State two effects of malnutrition, not including minerals and vitamins.	
	For each effect explain how it is caused.	
	[4]	
	[Total: 7]	

© UCLES 2007 0610/02/M/J/07

8

	omeostasis is the maintenance of a constant internal environment, including a constant dy temperature.
(a)	Suggest why it is important that the body temperature of humans is kept constant.
	[2]
(b)) Describe and explain the effect of sweating in maintaining human body temperature.
	[4]
	[Total: 6]

9

10	(a)	Wa	ter is lost from leaves by transpiration.	
		(i)	Name the structures through which most water vapour is lost from a leaf.	
				[1]
		(ii)	Name the tissue that water flows through in the stem to reach a leaf.	
				[1]

(b) Fig. 10.1 is a graph showing the rate of water loss by a number of similar leafy shoots under different conditions.

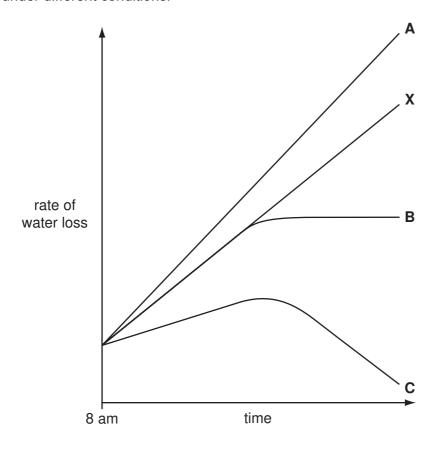


Fig. 10.1

Graph line ${\bf X}$ shows the rate of water loss by a shoot in slow moving air as the temperature increases from 8 am onwards.

(i) Suggest which line would show the rate of water loss of a shoot in fast moving air as the temperature increases from 8am onwards.

line	
Explain your choice.	
explanation	
	[2]

(11)	an airtight plastic bag at 8 am.	For Examiner's Use
	line	
	Explain your choice.	
	explanation	
	[2]	
	[Total: 6]	

Permission to reproduce items where third-party owned material protected by copyright is included has been sought and cleared where possible. Every reasonable effort has been made by the publisher (UCLES) to trace copyright holders, but if any items requiring clearance have unwittingly been included, the publisher will be pleased to make amends at the earliest possible opportunity.

University of Cambridge International Examinations is part of the Cambridge Assessment Group. Cambridge Assessment is the brand name of University of Cambridge Local Examinations Syndicate (UCLES), which is itself a department of the University of Cambridge.